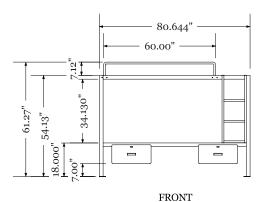
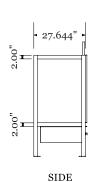
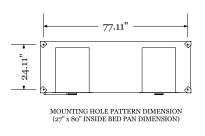
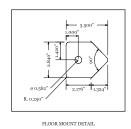


The Derby Steel™ Welded Double Bunk











TBD

OPTIONS

- Steel drawers.
- Locking hasps.
- Rail slides for property boxes.
- Steel shelves.
- Prime coat.
- 12 gauge steel w/hemmed bed pan edges.

Double bunk shown with optional steel drawers, locking hasps, rail

and ladder.

Custom sizes available.

ASSEMBLY

No assembly required.

INSTALLATION

Weld or bolt unit to wall plates or bolt to floor.*

WARRANTY

1 year limited replacement warranty.

MAINTENANCE

Easy clean up with a damp cloth and mild detergent.

*Floor and wall mounting hardware not included.

OVERVIEW

Heavy duty steel double bunks intended for sleeping areas in correctional environments.

FABRICATION

Laser cut and welded steel bed pans. All bunks have a baked-on polyester powder coat semi-gloss finish. Slide rails and drawers are constructed from welded steel. Welded steel hasps for securing drawers with padlocks if desired.

MATERIAL - OPTIONS AS SHOWN

- (2) 27" x 80" 10 gauge steel pans.
- 2" x 2" x ³/16" standard angle steel legs.
- 12 gauge floor mounting tabs with 9/16" diameter holes are provided for welding or bolting to the floor.
- 18" x 24" Steel drawers have 12 gauge bodies and 10 gauge faceplates with 10 gauge handles.
- 10 gauge security hasps.
- $2'' \times 2'' \times 3/16''$ standard angle steel drawer stops.
- 12 gauge slide rails.
- 1" box tubing safety rail welded to 1/4" bunk mounts.
- 1" box tubing ladder welded to 10 gauge hooks and braces.

COLOR

Vitracoat T.K. Gray.

